## MARKET ONE SHEET MARCH 2016

## **PROVIDES A QUICK OVERVIEW OF MA MARKET & TRENDS**

# MARKET ANALYSIS

- Closed home sales at highest level in a March since 2007
- March median home prices have ticked up compared to same time last year
- While inventory remained low, there was a surge of new listings in March

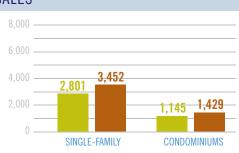
REALTOR <sup>®</sup> CONFIDENCE	INDEXES	
	MAR 2015	MAR 2016
MARKET	69.18	72.79
PRICE Based on a scale of zero to 100	78.88	74.45



SINGLE-FAMILY		
SALES	4,177	6,431
MEDIAN PRICE	\$320,000	\$329,900
CONDOMINIUMS		
SALES	1,906	2,401
MEDIAN PRICE	\$307,000	\$307,500

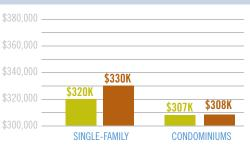
## **CLOSED SALES**



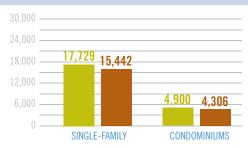


R

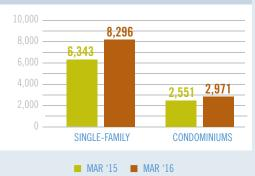
#### **MEDIAN PRICE**



### INVENTORY



## **NEW LISTINGS**





MAR 2016